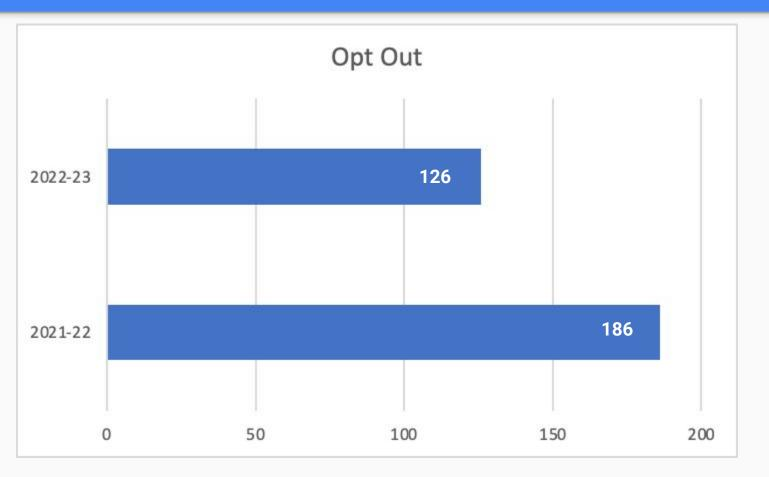
## **OSAS Testing Results**

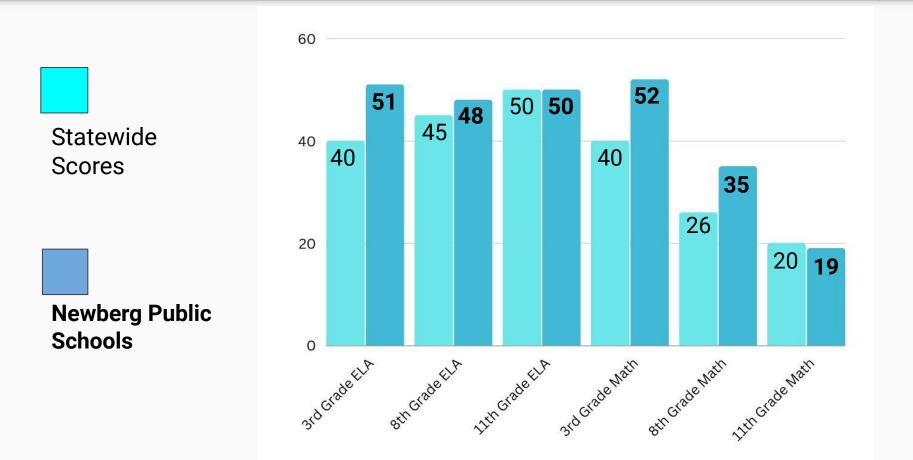
June 13th 2023

# Participation

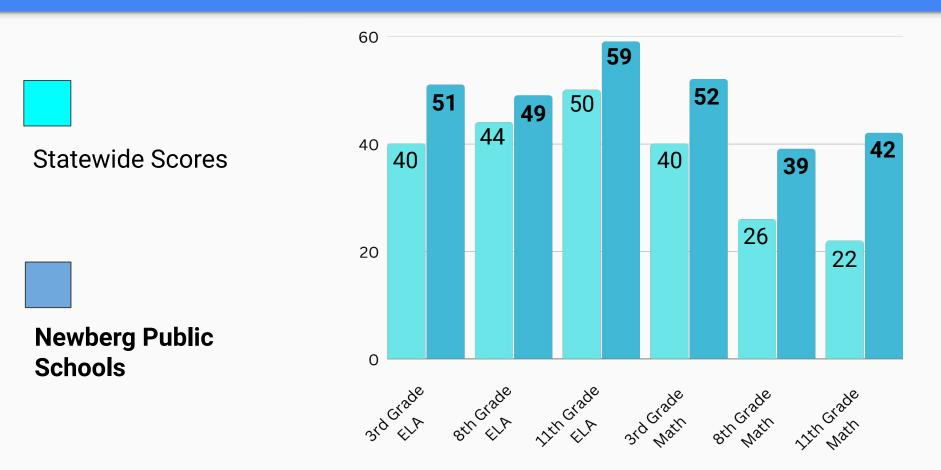
#### **OSAS** Participation



#### Proficiency scores last year (2021/22):



#### Proficiency scores this year (2022/23):



### Summary of Results 2021-22

2021-22 OSAS Proficiency Scores							
ELA			Math				
3rd Grade	40% Statewide	+11	3rd Grade	40% Statewide	+12		
	51% NPS			52% NPS			
8th Grade	45% Statewide	+3	8th Grade	26% Statewide	+9		
	48% NPS			35% NPS			
11th Grade	50% Statewide	Same	11th Grade	20% Statewide	-1		
	50% NPS			19% NPS			

### Summary of Results 2022-23

2022-23 OSAS Proficiency Scores								
ELA			Math					
3rd Grade	40% Statewide	+11	3rd Grade	40% Statewide	+12			
	51% NPS			52% NPS				
8th Grade	44% Statewide	+5	8th Grade	26% Statewide	+13			
	49% NPS			39% NPS				
11th Grade	50% Statewide	+9	11th Grade	22% Statewide	+20			
	59% NPS			42% NPS				

### **District Efforts and Plans**

#### 2022-23 Activities:

- Training on state and interim tests and tools available to support students
- Support from community partners
- Administrator support in buildings
- Classroom teachers dedication and efforts to increase participation

#### **Ongoing Activities:**

- Focused training on accessing interim assessments
- Training on curriculum, pacing, best practices and continued work in content leadership groups
- Math adoption 2023-24 school year
- Expanded teachers in the math department

### Thank You Staff and Students

<u>Staff</u>

**School Test Coordinators** 

**School Staff** 

**Test Administrators** 

**TOSAs** 

**Students** 

3rd-8th and 11th

**Moira and Lucia** 

### Thank You Community Partners

### **Families**

### **Newberg Education Foundation**

**Newberg Rotary** 

**Jem100** 

**Dutch Bros**